


YOUR ENERGY TRANSITION PARTNER

Company Presentation Q2 - 2023







Contents

- **01.** GreenYellow in brief
- **02.** Main areas of operation/Our Offer
- **03.** GreenYellow Asia achievements
- **04.** Project references



GREENYELLOW IN BRIEF

GLOBAL OVERVIEW

FOUNDED in 2007

LONG TERM INVESTOR AND OPERATOR specialized in
Energy Transition to help our
customers to consume greener
and consume less energy

Build-Own-Operate-Transfer (B.O.O.T) model



600 employees Worldwide(150+ in South-East Asia)

Operating in **4 continents**

16 countries



GLOBAL OVERVIEW

2 MAIN AREAS OF OPERATION

- B2B solar power generation
- Energy Efficiency

MORE THAN 1.5 BILLION USD MOBILIZED

in our assets since inception



+ 750 MWp

of Solar PPA (Power Purchase Agreement) Installed or under construction

+ 500 power plants

worldwide



+ 3,000 sites

On Energy Efficiency
Contracts for

1,000 GWh

in energy savings per year

ARDIAN







Strong and committed shareholders

Ardian | Investment company Asset: 142 BEUR

Casino Group | French Retailer Revenue: 38 BEUR

Tikehau Capital |

Asset management group
Asset: 32 BEUR

Bpifrance | Investment bank Revenue: 1,444 BEUR





02

MAIN AREAS OF OPERATION

B2B SOLAR PV – SELF CONSUMPTION

B.O.O.T

(Build, Own, Operate, Transfer) model through a Power Purchase Agreement (PPA)









MORE THAN 340 MWp (320 SOLAR PLANTS)

under construction or in operation In South-East Asia (Thailand, Vietnam, Cambodia)

SOLAR POWER PURCHASE AGREEMENT (PPA)

a long-term agreement where GreenYellow finances, designs, constructs, licenses, operates and maintains a tailor-made solar plant that delivers cheaper and greener energy to the client.



ENERGY EFFICIENCY

END-TO-END APPROACH TO REDUCE YOUR ENERGY CONSUMPTION

B.O.O.T

(Build, Own, Operate, Transfer)

through an

Energy Efficiency Agreement

Performance Guaranteed

Share of Energy Savings





Monitoring

ENERGY EFFICIENCY

TYPICAL PROCESS





B.O.O.T. LONG TERM BENEFITS



Lower energy bills

WIDE RANGE OF BENEFITS

over the long term without investment and hassle-free

ENERGY AND FINANCIAL SAVINGS ALONG WITH CARBON FOOTPRINT ENHANCEMENT

operational excellence with reliable equipment managed by experts and with guaranteed performance













03

GREENYELLOW ASIA ACHIEVEMENTS

GREENYELLOW IN ASIA

REGIONAL HUB IN THAILAND

since 2017

RAPID LOCAL GROWTH

opening of

- Cambodia in 2018
- Vietnam in 2020
- Indonesia in 2023



Investment to date

7.9+ BTHB (240 + MUSD)





9001:2015





In Thailand 193 In Vietnam 100



CAPACITY (MW) (*) 340

In Thailand 170 In Vietnam 170

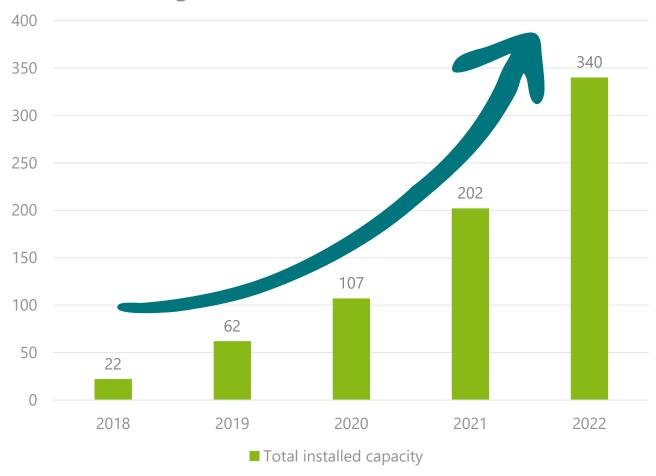


IN OPERATION (MW) 224

In Thailand 104 In Vietnam 120

GREENYELLOW IN ASIA – SIGNED PROJECTS

Signatures PV Asia (cumulative)







OUR TRUSTED PARTNERS IN ASIA

A diversified and balanced portfolio combining leading international players with major local companies.

FOOD INDUSTRY



RETAIL/MALL

INDUSTRY

LUMENTUM SOLIC (Thailand) Limited









































SPM































SUN FLAG



VINATEX






NAWARAT







04

PROJECTREFERENCES

SOUTHEAST TEXTILE



END-TO-END APPROACH TO REDUCE YOUR ENERGY CONSUMPTION

Solar

Energy Efficiency

Solar PPA

Cooling Service Agreement





Installed capacity 6 MWp



Energy generated 8.7 GWh/year



Installed equipment
Chiller replacement and
Smart Management



Energy Saved 2.0 GWh/year





Total CO₂ avoided
More than 5,000 tons/year



Total savings up to \$11 million/year







EE – Cooling Service Agreement



- ✓ Optimized chiller with VSD installation
- ✓ BMS to control the chiller plant



SAVINGS PER YEAR UP TO:

\$3.2 million





PLASTIC OMNIUM

Thailand

EE - Lighting Service Agreement



- ✓ Lighting replacement and optimization
- √ 1000+ lights replaced
 - ✓ LUX management



ENERGY SAVINGS/YEAR

\$ 1.2 million













30 MWp



TOTAL PRODUCTION/YEAR

43.5 GWh



REDUCE CARBON DIOXIDE EMISSION/YEAR

22,000 tons











6 MWp



TOTAL PRODUCTION/YEAR

8.7 **GWh**



REDUCE CARBON DIOXIDE EMISSION/YEAR

4,400 tons











5 MWp




TOTAL PRODUCTION/YEAR

7.2 GWh



REDUCE CARBON DIOXIDE EMISSION/YEAR

3,600 tons





SPM FEED MILL







INSTALLED CAPACITY

2 MWp



TOTAL PRODUCTION/YEAR

2.9 **GWh**



REDUCE CARBON DIOXIDE EMISSION/YEAR

1,400 tons





C.A.S PAPER MILL







INSTALLED CAPACITY

10 MWp



TOTAL PRODUCTION/YEAR

14.5 **GWh**



REDUCE CARBON DIOXIDE EMISSION/YEAR

7,323 tons





ROYAL PORCELAIN







INSTALLED CAPACITY

2 MWp



TOTAL PRODUCTION/YEAR

2.9 **GWh**



REDUCE CARBON DIOXIDE EMISSION/YEAR

1,400 tons













9.62 MWp



TOTAL PRODUCTION/YEAR

14 GWh



REDUCE CARBON DIOXIDE EMISSION/YEAR

7,000 tons







RICOH



INSTALLED CAPACITY

4 MWp



TOTAL PRODUCTION/YEAR

5.8 GWh



REDUCE CARBON DIOXIDE EMISSION/YEAR

2,900 tons











6.85 MWp



TOTAL PRODUCTION/YEAR

9.9 **GWh**



REDUCE CARBON DIOXIDE EMISSION/YEAR

5,000 tons





PANEL PLUS







INSTALLED CAPACITY

6.7 MWp



TOTAL PRODUCTION/YEAR

9.6 **GWh**



REDUCE CARBON DIOXIDE EMISSION/YEAR

4,800 tons











1 MWp



TOTAL PRODUCTION/YEAR

1.4 **GWh**



REDUCE CARBON DIOXIDE EMISSION/YEAR

730 tons











9.25 MWp



TOTAL PRODUCTION/YEAR

13.4 GWh



REDUCE CARBON DIOXIDE EMISSION/YEAR

6,800 tons





MEGA MARKET







INSTALLED CAPACITY

5 MWp



TOTAL PRODUCTION/YEAR

7.3 GWh



REDUCE CARBON DIOXIDE EMISSION/YEAR

3,700 tons





12 sites across Vietnam

SOMA ENERGY

Cambodia





INSTALLED CAPACITY

1.5 MWp



TOTAL PRODUCTION/YEAR

2.2 GWh



REDUCE CARBON DIOXIDE EMISSION/YEAR

1,100 tons







Thank you!



Green Yellow (Thailand) Office 48/43-44 TISCO Tower 19th Floor, North Sathorn Road, Silom, Bangrak, Bangkok 10500

www.greenyellow.co.th greenyellow@greenyellow.co.th

